



BA42



BA42 REEL

## **Features**

BA42 series is a Contractor Grade, efficient, field configurable and durable LED strip light. It is suitable for use in coves, under cabinets, in shelves, millwork, and virtually anywhere a linear light is required.

### Mounting

BA strip is equipped with 3M™ adhesive transfer tape.

### **Applications**

Indoor only - millwork, cove, architectural reveals, undercabinet, display case, handrail, accent lighting.

Approvals Class 2 damp listed **Operating voltage** 24 VDC

Life (L70) 50,000 hours

Warranty 5 years



## **Technical information**

ТҮРЕ	BA42				
OUTPUT OPTIONS	so	но	VHO		
Lumens Output (3000K)	196 lm/ft	196 lm/ft 373 lm/ft			
Average Power Consumption [for a 4' section]	2.0 W/ft	4.0 W/ft	6.0 W/ft		
Efficacy	98 lm/W	93 lm/W	90 lm/W		
Cutting Increment (in)	1.97"				
Pitch Length	0.28"				
Max Run Length (in series to 30W)	14 ft 7 ft 4				
Max Run Length (in series to 60W)	40 ft	16 ft	10 ft		
Max Run Length (in series to 96W)	50 ft 30 ft 24 ft				
Dimensions	0.39″W x 0.06″ H				
Operating Temperature	-40°F [-40° C] to +104°F [40° C]				

сст	<b>Multiplier</b> (reference - 3000K)	CRI
2100K	0.86	90
2400K	0.90	90
2700K	0.90	90
3000K	1.00	90
3500K	1.03	90

# Section Start/End Options

SL Soldered lead wires (72")



### NC

No connector

1	0	0	000.	0	0	00	0	000.	0	0	ø
	0.3	9"				+		-1.9	7"	-	-

# Ordering code

MODEL	OUTPUT	CCT	SECTION START	SECTION END	LENGTH
BA42 - Basics Strip	HO - High VHO - Very High 24K - 240 27K - 270	21K - 2100K 24K - 2400K 27K - 2700K 30K - 3000K	(Leave blank for Reels)	(Leave blank for Reels)	<b>R16</b> - Reel, 16ft <sup>1</sup> <b>R50</b> - Reel, 50ft <sup>2</sup>
		<b>35K</b> - 3500K <b>35K</b> - 3500K	SL - Soldered lead wires (72") NC - No connector	SL - Soldered lead wires (72") NC - No connector	- Nominal Length, 1 ft increments <sup>3</sup>

1 - R16, 16 ft reels include 3 each of LL-PFC-10-72 and LL-PJC-10-03 2 - R50, 50 ft reels include 6 each of LL-PFC-10-72 and LL-PJC-10-03 3 - Ordered in one foot increments. See chart above for max run length.

page 1 of 5 REV0.104302024 \*LUMINII RESERVES THE RIGHTS TO CHANGE SPECIFICATION & INSTRUCTION WITHOUT NOTICE tel: 224-333-6033 www.luminii.com

Contractor Grade Linear LED - 24 VDC

LL-PFC-10-72

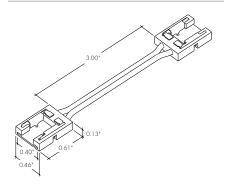


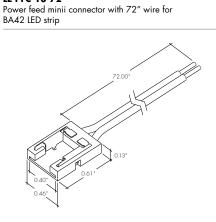
# **Minii Connectors**

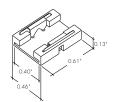
Minii connectors are easy, field-installable accessories that make joining L strip simple! Their minimal width allows them to fit into extrusions, while their transparent frame eliminates dark spots. Note: verify internal extrusion dimensions to confirm compatibility

### LL-PJC-10-03

Jumper minii connector with 3" wire for BA42 LED strip



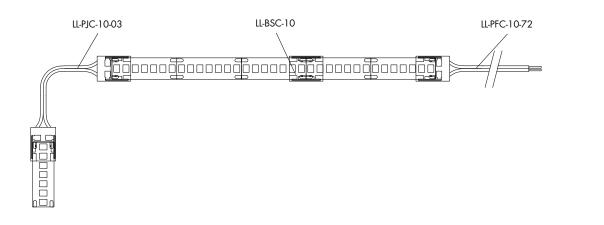




Butt splice minii connector for BA42 LED strip

LL-BSC-10

# Sample Layout



### Accessories



Recommended every 12" when LineLED strip is facing down

# **Basics Strip BA42**

Contractor Grade Linear LED - 24 VDC



# Lens Options / Light Transmission

HF

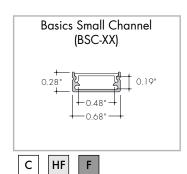


82%

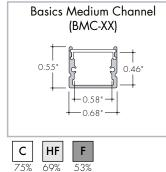
71%

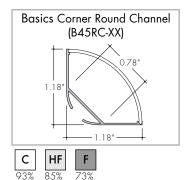


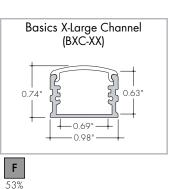
Frosted

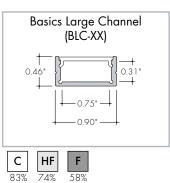


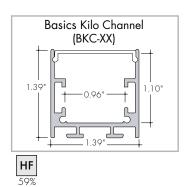
54%

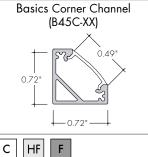




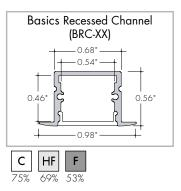












## Led Dotting per Extrusion with BA42

different output options may slightlyt vary

Extrusion	Clear Lens	Half-Frosted Lens	Frosted Lens
BSC	CD	CD	CD
вмс	CD	SD	ND
BLC	CD	CD	SD
BXC			ND
B45RC	CD	CD	ND
ВКС		ND	-
B45C	CD	CD	SD
BRC	CD	SD	ND



CD - Clear Dotting **SD** - Slight Dotting ND - No Dotting

### Installation

All mounting channels are field cuttable using miter saw with circular blade suitable for cutting aluminum.

### Ordering

Extrusions are sold separately. View respective specsheets for details on ordering extrusions and their accessories (endcaps, mounting brackets, etc).

page 3 of 5 REV0.104302024 \*LUMINII RESERVES THE RIGHTS TO CHANGE SPECIFICATION & INSTRUCTION WITHOUT NOTICE www.luminii.com



# Voltage Drop Calculator

The below chart assumes nominal voltage of 24 Volts and a Voltage Drop Allowance of 3% through the wire

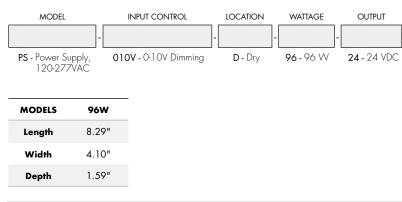
Wattage [W]	Maximum Wire Length From Power Supply to Start of Run [ft]								
	12 AWG	14 AWG	16 AWG	18 AWG	20 AWG	22 AWG	24 AWG		
5	1088.2	684.4	430.3	270.6	170.2	107.1	67.3		
10	544.1	342.2	215.1	135.3	85.1	53.5	33.7		
15	362.7	228.1	143.4	90.2	56.7	35.7	22.4		
20	272.0	171.1	107.6	67.7	42.6	26.8	16.8		
25	217.6	136.9	86.1	54.1	34.0	21.4	13.5		
30	181.4	114.1	71.7	45.1	28.4	17.8	11.2		
35	155.5	97.8	61.5	38.7	24.3	15.3	9.6		
40	136.0	85.5	53.8	33.8	21.3	13.4	8.4		
45	120.9	76.0	47.8	30.1	18.9	11.9	7.5		
50	108.8	68.4	43.0	27.1	17.0	10.7	6.7		
55	98.9	62.2	39.1	24.6	15.5	9.7	6.1		
60	90.7	57.0	35.9	22.6	14.2	8.9	5.6		
65	83.7	52.6	33.1	20.8	13.1	8.2	5.2		
70	77.7	48.9	30.7	19.3	12.2	7.6	4.8		
75	72.5	45.6	28.7	18.0	11.3	7.1	4.5		
80	68.0	42.8	26.9	16.9	10.6	6.7	4.2		
85	64.0	40.3	25.3	15.9	10.0	6.3	4.0		
90	60.5	38.0	23.9	15.0	9.5	5.9	3.7		
96	56.7	35.6	22.4	14.1	8.9	5.6	3.5		

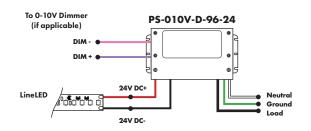


# **Power Supplies**

See Power Supply instructions and spec sheet for wiring information. For a complete list of compatible dimmers, see Compatible Dimming Chart on the Resources page.

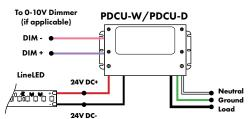
### 0-10V - 5% Dimming





### Universal Power Supply 1% 120VAC - 277VAC

MODEL	POWER	OUTPUT	
	-	-	
PDCU-D - IP20 Dry Series	30 - 30 W 60 - 60 W 96 - 96 W 3X96 - 3X96 W	24 - 24 VDC	
PDCU-W - IP66 Wet Series	96 - 96 W 3X96 - 3X96 W		



0-10V dims down to 1%, MLV/ELV/TRIAC dims down to 1%.

For a complete list of compatible dimmers, see <u>Compatible Dimming Chart</u> on the Resources page.

MODEL	PDCU-W-96W	PDCU-W-3X96W	PDCU-D-30W	PDCU-D-60W	PDCU-D-96W	PDCU-D-3X96W
Length	8.66"	11.85"	6.10"	7.93"	8.25"	9.57"
Width	3.73"	4.32"	3.35"	3.35"	4.10"	5.94"
Depth	1.61"	1.81"	1.33	1.32"	1.56"	1.13"

### Non-Dimming Power Supply 120VAC - 277VAC

